

Your microscope, but smarter

customsurgical.co



customsurgical



in customsurgical



customsurgical1



customsurgical

Why You Need a Micro REC

MicroREC is an optical system that connects your smartphone camera to your microscope or slit lamp.

With German-made optics, it provides high-quality images. Here are some reasons to have a MicroREC:



Online education

MicroREC enables online education, allowing sharing live images and videos with colleagues and students in real time, enhancing the learning experience and achieving more students worldwide.



Data management

It is easy to archive, share, and retrieve high-quality medical images and information for legal, informative, or educative reasons at any time on your own smartphone.



Telemedicine

It enables remote consultations with patients worldwide, significantly improving access to care.

Why You Need a Micro REC

Endless opportunities with AI and AR software applications

MicroREC optical system opens endless opportunities for AI/AR applications coming to the market, such as <u>MicroART</u>, allowing for automated image analysis and augmentation, which could improve diagnosis and treatment.



Patient education and compliance

Patients can be shown images and videos of their condition, enhancing their understanding of their health and treatment options, which may result in better compliance and improved health outcomes.

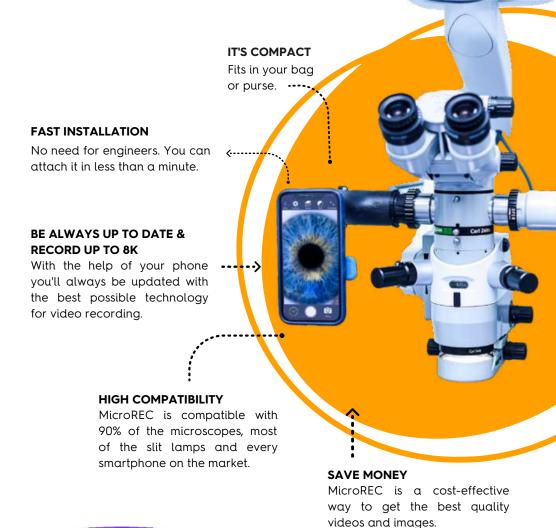


Screen share your procedures in the OR

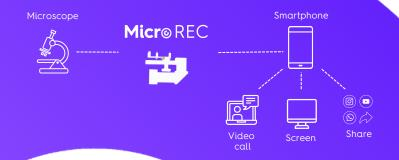
Share procedures in real-time on a TV screen in the operating room without any cables.







Just as simple as that!



MicroREC





Aluminium material



Unibody



Sharp Circle Lines

With brand new Beam Splitters...





...and adapters!





Click here to see how to attach the MicroREC

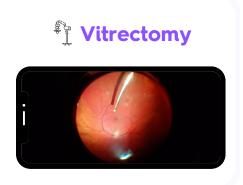
Click here to see how to attach the MicroREC with Beam Splitter





Record the best quality videos - up to 4K!





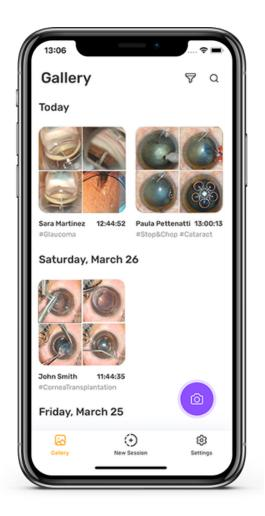






Get the best of your recordings

Micro REC APP



PERSONALIZE

Customize the watermark on your pictures and videos by your name, clinic's name, and/or any session data you want (patientID, date, tags).

CONTROL VIDEO SETTINGS

Get full control of lighting conditions, focus, 90-degree rotation, mirroring, and other camera functionalities. The MicroREC app was designed to take images in hospitals or clinic rooms.

ORGANIZE

Organize your files in patient sessions by tag, date, or Patient ID. You can also leave a comment on it or personalize the watermark to be sure you will remember each case. Search them easily.



Features

- Exposure control
- Focus control
- Mirroring
- Zoom in
- Patient session
- Dedicated storage

- Video quality control
- Simple audio control
- Watermark personalization
- Rotate images by 90°
- Session search & filtering
- Keep camera settings
- Cloud storage for images*
- Video editting functionalities:*
 Trim, rotate, crop, brightness and contrast adjustment, and more!

Download MicroREC app for free

Digitize your microscope and streamline your process with the MicroREC App.







www.customsurgical.co



Hardware Specifications

Weight Max length Min length 560 g 270 mm 150 mm

Max widthMin widthDepth110 mm110 mm100 mm

Compatibility

MicroREC is compatible with 90% of the microscopes, slit lamps and every smartphone on the market. To check the compatibility of your device, please visit https://customsurgical.co/compatibility/

Contacts

Custom Surgical GmbH
customsurgical.co
Agnes-Pockels-Bogen 1, 80992
Munich Germany
+49 178 2064226
commercial@customsurgical.co

Distribution APAO:

Marta Jalón marta.jalon@customsurgical.co

Distribution Americas/Europe:

Rafael Azpurua rafael@customsurgical.co

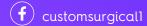
Find us on social media:

customsurgical

customsurgical

© customsurgical

d customsurgical



DISTRIBUTORE ITALIANO

SIR Oftalmica Srl

Via Torriani 19/C

22100 - COMO

Tel.: 031-570869

info@siroftalmica.com

www.siroftalmica.com

P.IVA: 01814920136

Cell. A. Molteni: 328.1808176

Cell. L. Ronchi: 335.6167324

